

TWSE 1789

ScinoPharm Management Presentation

Third Quarter 2015 On-Line Investor Conference

November 9, 2015



Disclaimer

This material has been prepared by ScinoPharm Taiwan, Ltd. ("ScinoPharm").

Any opinions expressed in this material are subject to change without notice as a result of using different assumptions. ScinoPharm is under no obligation to update or keep current the information contained herein. The **information contained** in this presentation **is** ScinoPharm's **confidential** information.

Any disclosure, copying, distribution or any action taken or omitted to be taken in reliance on it is prohibited and may be unlawful.

No representation or warranty, express or implied, is or will be made in or in relation to, and no responsibility or liability is or will be accepted by the Company as to, the accuracy or completeness of this material and any liability therefore is hereby expressly disclaimed.

Statements made in this material include forward-looking statements, which include, without limitation, statements about the issues, plans and expectations of ScinoPharm. Without limiting the foregoing, statements including the words "believes", "anticipates", "plans", "expects" and similar expressions are also forward-looking statements. Forward-looking statements reflect, among other things, management's plans and objectives for future operations, current views with respect to future events and future economic performances and projections of various financial items. These forward-looking statements involve known and unknown risks, uncertainties and other factors which may cause actual results to differ materially from those implied by such forward-looking statements.



Table of Content

- Overview of ScinoPharm
- China Site Completed US FDA Inspection
- **■** Financial & Operating Results in 3Q, 2015
- Business Updates



Overview of ScinoPharm

An API + ANDA Company

Active Pharmaceutical Ingredients

Abbreviated New Drug Application

Business Overview

- Established in 1997 in Taiwan, listed on TWSE in 2011, and honored as the top 5% TWSE issuer in information disclosure & corporate governance
- Specializes in high potency (steroid/cytotoxic) APIs and expands to injectable formulations
- Facility & organization built in Taiwan and expanding in China with a new GMP plant in Changshu & marketing base in Shanghai
- 70 generic APIs developed with 27 APIs launched; 52 US DMFs filed (719 DMFs WW), 25 US DMFs in oncological APIs. 80+ NCE CRAM projects, with 5 launched and 9 in phase III for NDA filing in 2-3 years
- Fully Complied with world-class cGMP and regulatory requirements;
 Certified by US FDA, EMA, Australian TGA, Japanese PMDA, etc.



Long Term Strategies

Transforming to a full-scope pharma company per our core competency of R&D and cGMP manufacturing in high-technical barrier APIs

- Vertical Integration to Generic Formulations: Developing dossiers per our difficult-to-make APIs to increase value proposition in the supply chain
- Innovative Delivery Formulations: Targeted delivery & extended release of proven APIs via 505(b)2 fast track
- Brand New Chemical Entities (New Drugs): Collaborating with academic research institutes, focusing on un-met oncological medical needs of high prevalence in Asia



Keys to Generic Formulation Business

- Expanding formulation portfolio
- Building on-site injectable facility and forming a complete supply chain of drug products
- Promoting our formulations via strategic alliance, especially in China and US
- Acquiring critical resources via M&A



China Site Completed US FDA Inspection

Changshu Site Completed FDA Inspection

- Successfully completed a GMP inspection by US FDA, with ZERO 483 observations
- A 5-day on-site inspection to evaluate quality system, facilities, storage, manufacturing, packaging, and labs
- With this satisfactory inspection, Changshu site adds to its current record of favorable cGMP inspections by the US FDA and the Mexican APIF
- Multiple ways to accelerate growth via license-in products, self-development, technology transfer, joint development and strategic alliance



Policy Reforms to Expedite Drug Approvals

- Re-define new drugs and generics in China
- Elevate the overall quality and efficacy requirements of submissions
- Encourage innovative drugs via fast track approval
- Allow new drug developers to own drug licenses without manufacturing sites
- Clear the application backlog by discouraging redundant filings and fee raises
- Impose severe penalties on fraudulent data/activities on research & trials

This reform will significantly lift the cost structure & entry barrier to Chinese market, with a heavy focus on quality and innovation



Selected List of CRAM Projects at SPC

No	Customer	Project Type	Product Indication	Product Type	Remarks/Market
1	Top 3 major big pharma	СМО	Approved antidepressant drug in US	GMP Intermediate	Passed Mexican authority (APIF) GMP inspection
2	Top 5 major big pharma	СМО	Approved African sleeping disease drug	API	Site transfer from SPT
3	US NASDAQ listed Pharma	CRO	Phase III clinical trial for opioid- induced constipation	Crude API	US
4	Lee's Pharma	CRO	Phase II/III clinical trial for cancer	API	China
5	China Pharm Company (A)	CRO	Phase II/ III clinical trial for cancer	API	China
6	China Pharm Company (B)	CRO	Phase IIb for Age-related Macular Degeneration	API	US/China
7	Taigen Biotech	CRO	Phase II clinical trial for myocardial infarction	API	China/Taiwan
8	US-based new drug company (C)	CRO	Phase II clinical trial for prevention of HIV infection	API	US
9	Alsan Pharmaceuticals	CRO	Phase II clinical trial for cancer	API	China/Global
10	US-based new drug company(D)	CRO	Phase II clinical trial for diabetes	Intermediate	US

Financial & Operating Results

Cumulative P&L - Consolidated

In NT\$ million, except for EPS	1Q~3Q,'15 (Reviewed)	1Q~3Q,'14 (Reviewed)	YoY
Net Sales	2,925	3,248	-10%
Gross Profit	1,162	1,306	-11%
Gross margin	39%	40%	
Operating Expenses	(676)	(797)	-15%
Operating Income	486	509	-5%
Operating margin	16%	16%	
Other Rev.(Exp.)	85	19	347%
Net Income before Tax	571	528	8%
Net Income after Tax	440	479	-8%
Net margin after tax	15%	15%	
EPS (after tax)	0.60	0.66	-9%

Balance Sheet- Consolidated

In NT\$ million	2015/09/30 (Reviewed)		2014/09/30 (Reviewed)		
Cash and Cash Equivalents	1,846	15%	1,303	11%	
Accounts Receivable	648	5%	866	8%	
Inventories	2,289	19%	2,669	24%	
Long-Term Investments	339	3%	251	2%	
Property, plant and equipment	5,143	43%	4,884	44%	
Other Current/Non-Current Assets	1,730	15%	1,268	11%	
Total Assets	11,995	100%	11,241	100%	
Current Liabilities	2,199	18%	1,849	16%	
L-T Liabilities and Others	95	1%	67	1%	
Stockholders' Equities	9,701	81%	9,325	83%	



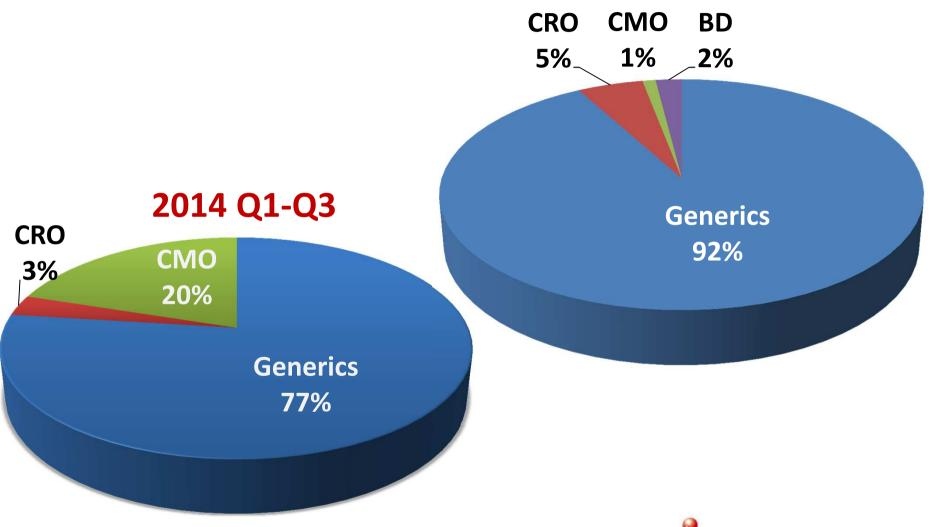
Cash Flows- Consolidated

In NT\$ million	1Q~3Q 2015 (Reviewed)	1Q~3Q 2014 (Reviewed)
Cash and cash equivalents at beginning of period	1,928	2,289
Cash flows from operating activities	764	278
CAPEX	(582)	(897)
Short-term borrowings	402	433
Cash Dividends	(141)	(811)
Others	(525)	11
Cash and cash equivalents at end of period	1,846	1,303



Sales by Business

2015 Q1-Q3



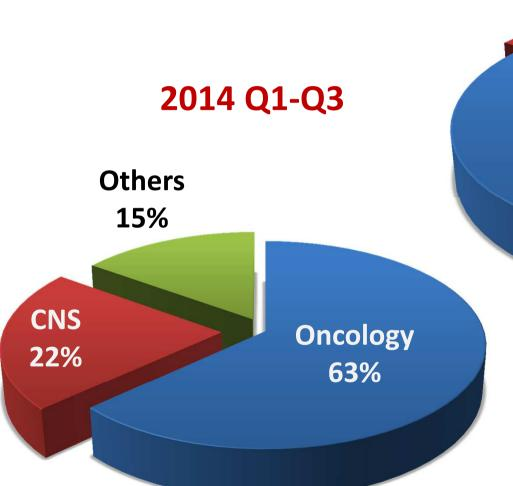


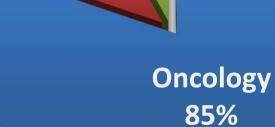
Sales by Indications

2015 Q1-Q3

Others

4%





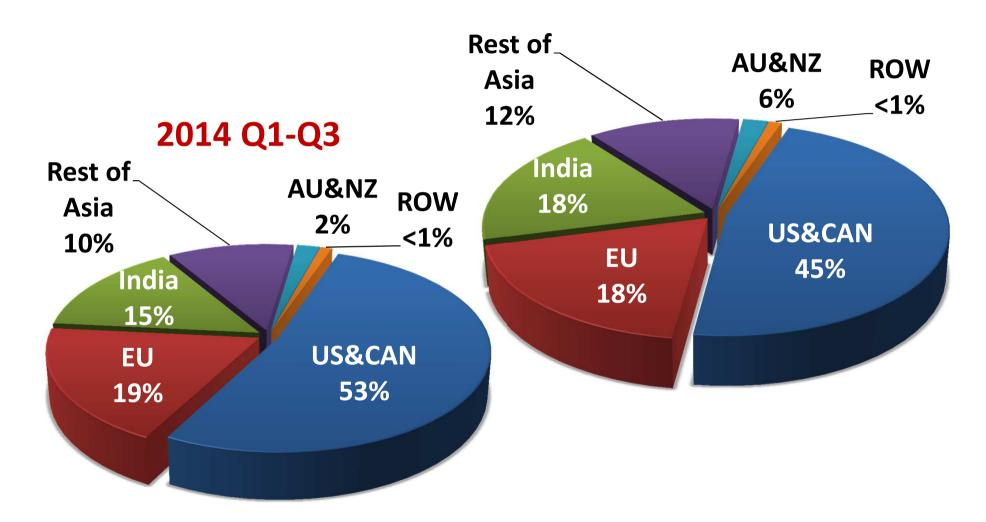
CNS

11%



Sales by Region

2015 Q1-Q3







2015 CPhI WW Trend Observations

- Prosperous pharma M&A wave
 - > ScinoPharm reaching out new business along with customer M&A
- Customer concentration increases. Big pharmas focus on core business via downsizing and outsourcing
 - → More demands for CRO & CMO services
- South America, Russia & China are emerging and migrating into regulated markets by tightening their GMP rules
 - ScinoPharm applying its successful experiences in US/EU to penetrate into emerging markets
- High-end APIs outsourced to India/China have gradually reflux to US/EU due to GMP compliance risks
 - → ScinoPharm's proven track record of high quality timely captures the high-end API business



Product Development Project - 1

- ScinoPharm teams up with an US/Nasdaq listed partner on the first-line chemotherapy drug for non-small cell lung cancer with less side effect than the traditional drugs
- ScinoPharm provides API exclusively. The partner bears the cost of API development, produces formulation and leads the filing of drug license application & marketing after launch. ScinoPharm receives royalty from drug sales
- US DMF filed in Sep. 2015; The partner to apply US NDA via 505(b)2 fast track targeting Paragraph IV in late 2016
- Per Global Data, this product's US sales expected to reach USD 1 billion in 2018



Product Development Project - 2

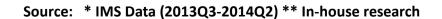
- ScinoPharm formed a strategic alliance with an US/Nasdaq listed partner and a Chinese partner on an imaging agent
- ScinoPharm provides API exclusively, the Chinese partner produces drug product, and the US partner will file drug license and market. Three parties share the end profit
- Targeting for Paragraph IV challenge in late 2016
- Per Datamonitor, this product's US sales expected to reach USD340 million in 2018



2015 Product Launch Plan

	API	Region	Indications	Brand Marketer	Regional Sales	WW Sales
	Azacitidine	US	MDS Oncology	Celgene	US\$323MM*	US\$815MM*
1	Benazepril	CN	Hypertension, CV	Novartis	US\$65MM**	US\$480MM*
	Desmopressin	US	Polyuria	Ferring	US\$131MM*	US\$395MM*
1	Letrozole	JP	Breast Cancer	Novartis	US\$51MM**	US\$581MM*
	Tamsulosin	US	Benign prostatic hyperplasia (BPH)	Boehringer Ingelheim	US\$335MM*	US\$1,829MM*







Questions



Answers





Brand Quality with Asian Advantages

www.scinopharm.com

