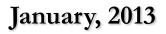




ScinoPharm Management Presentation

TWSE 1789





1

Disclaimer

This material has been prepared by ScinoPharm Taiwan, Ltd. ("ScinoPharm").

Any opinions expressed in this material are subject to change without notice as a result of using different assumptions. ScinoPharm is under no obligation to update or keep current the information contained herein. The **information contained** in this presentation **is** ScinoPharm's **confidential** information.

Any disclosure, copying, distribution or any action taken or omitted to be taken in reliance on it is prohibited and may be unlawful.

No representation or warranty, express or implied, is or will be made in or in relation to, and no responsibility or liability is or will be accepted by the Company as to, the accuracy or completeness of this material and any liability therefore is hereby expressly disclaimed.

Statements made in this material include forward-looking statements, which include, without limitation, statements about the issues, plans and expectations of ScinoPharm. Without limiting the foregoing, statements including the words "believes", "anticipates", "plans", "expects" and similar expressions are also forward-looking statements. Forward-looking statements reflect, among other things, management's plans and objectives for future operations, current views with respect to future events and future economic performances and projections of various financial items. **These forward-looking statements involve known and unknown risks**, uncertainties and other factors which may cause actual results to differ materially from those implied by such forward-looking statements.



Table of Content

Overview of ScinoPharm

Financial & Operation Results

ScinoPharm's opportunities and competition in China API Market

Business Outlook

Q&A



Overview of ScinoPharm - An Active Pharmaceutical Ingredient Company

Background

- Established in 1997 in Taiwan by founders from Syntex, current market cap ~ US\$1.3 billion
- Major shareholders include Uni-President Group, Government's Development Fund, Taiwan Sugar, etc.
- Facility & organization built by experienced team from Syntex
- Brand new facility designed & built in Taiwan, received multiple inspections of US FDA and authorities from Australia, EU, Japan, etc.
- Specialized in high potency (steroid & cytotoxic) & injectable APIs



Company Overview

- Maintain dominant position in Specialty APIs for generic market. Established strong presence in US/EU generic market, some channeled through Indian generic companies. Aggressively developing Japanese and Chinese markets
- Developed ~60 generic APIs with 21 launched. Filed 43 DMFs in US (631 DMFs WW), leader in supplying oncology injectable APIs with 20 US DMFs
- 70+ NCE CRAMs projects, with 5 in phase III with NDA filing in 2-3 years & 4 already launched. <u>The</u> <u>only company in Asia supplying API for multiple</u> <u>NCEs for commercial</u>



World Class Facilities

Taiwan

- 6.6 hectares of land, 330K sqft facilities with >200M³ reactor volume after 2 large product lines expansion
- Eight of our production lines are equipped with the special capability to produce APIs used in high-potency sterile injections
- US FDA approved & >200 GMP audits by customers
- Provides comprehensive contract research services for brand drug companies
- Global market



China

- With nearly 250M³ reactor volume
- The first phase completed in Q1, 2012. The second phase completed in Q1/Q2 2013
- cGMP designed facility for intermediates & high potent API
- Complete capabilities in API development, and manufacturing from small to large scale for global and China generic as well as CRAMs (Contract Research And Mfg Services) markets
- Global market including China



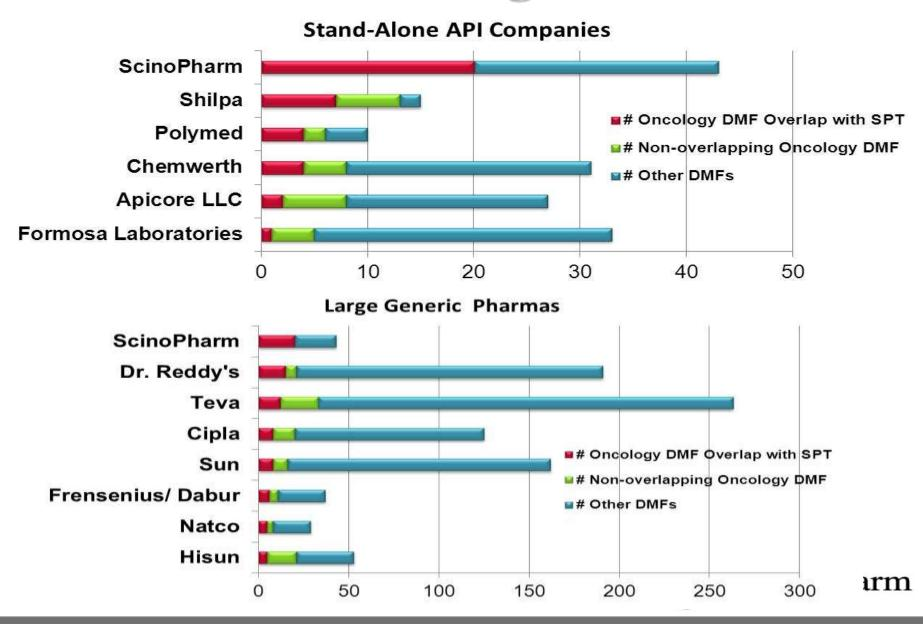
Recent developments in SPT & SPC

- SPT's Bay 5 has started production in December 2012, Bay 4 will start production in early 2013
- SPC's phase I production facilities have obtained pharmaceutical production permits from local authorities
- SPC's phase I small, mid, and large production lines (total of 4 production lines and 2 clean areas) have completed IQ/OQ and started full production in September



Confidential

ScinoPharm - Oncological API Leader



9

Comparison among Taiwan API peers ScinoPharm is a leader in DMFs and Patents

		Other Taiwanese API Co.'s		
	ScinoPharm	А	В	С
# of DMFs	43	14	11	9
# of patents since 1997	38	9	6	5



CPhI

Convention on Pharmaceutical Ingredients

- CPhI holds more than 5 major exhibits/year
- CPhI Madrid, Oct. 9-11, 2012
- CPhI India, Nov. 21-23, 2012
- CPhI California w/ informEx, Feb. 20-22, 2013
- CPhI Japan, Apr. 24-26, 2013
- CPhI China, Jun. 25-27, 2013
- CPhI Germany, Oct. 22-24, 2013





Convention center











ScinoPharm Booth





ScinoPharm meeting with clients





Business meetings





Business meetings









ScinoPharm delegates



During 10/9~11 at CPhI Madrid, ScinoPharm had

- Meetings with more than 100 clients
- Categories of clients :
 - Generic pharma : 65%
 - New drug co.'s : 20%
 - Others: 15% (incl. agents and starting material suppliers)



Observations from CPhI on **API industry**

- Central/Eastern Europe generic market is fast-growing – ScinoPharm has connected to the market
- Brazil in South America and Indonesia in South East Asia are two potential markets
- India's strategy to bring global recognition to its quality
- EU's new regulations on API imports



Financial & Operation Results

P&L - Consolidated

NT\$MM, except EPS	1~3Q, 2012 (reviewed)	1~3Q, 2011 (reviewed)	YoY
Net Sales	3,168	2,824	12%
Gross Profit	1,601	1,387	15%
Gross margin	50%	49%	
Operating Expense	(735)	(600)	23%
Operating Income	866	787	10%
Operating margin	27%	28%	
Other Rev.(Exp.)	16	(24)	167%
Net Income after Tax	748	639	17%
Net margin before tax Net margin after tax	28% 24%	27% 23%	
EPS (after tax)	1.15	1.02	13%
EPS are calculated based on weighted average number of outstanding shares $ScinoPh$			

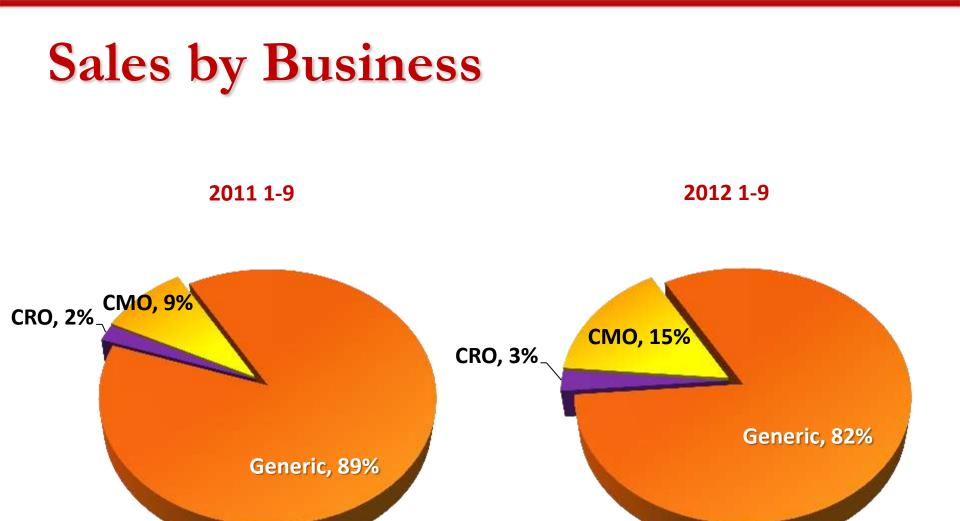
Balance Sheet- Consolidated

NT\$MM	2012/09/30 (reviewed)		2011/09/30 (reviewed)	
Cash and Cash Equivalents	2,303	24%	3,195	36%
Accounts Receivable	959	10%	669	7%
Inventories	1,962	20%	1,403	16%
Long-Term Investments	150	2%	195	2%
Fixed Assets	3,609	38%	3,099	35%
Other Assets	562	6%	404	4%
Total Assets	9,545	100%	8,965	100%
Current Liabilities	853	9%	651	7%
L-T Liabilities and Others	30	0%	27	0%
Stockholders' Equities	8,662	91%	8,287	93%
ScinoPha ScinoPha				

Cash Flows- Consolidated

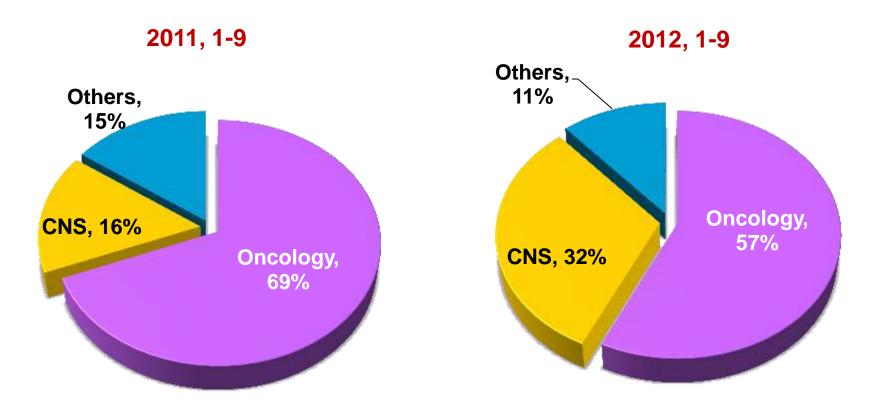
NT\$MM	1~3Q, 2012 (reviewed)	1~3Q, 2011 (reviewed)
Cash and cash equivalents at beginning of period	3,294	1,908
Cash flows from operating activities	314	922
CAPEX	(619)	(497)
Cash flows from financing activities	(631)	898
Other Investing activities	(55)	(36)
Cash and cash equivalents at end of period	2,303	3,195







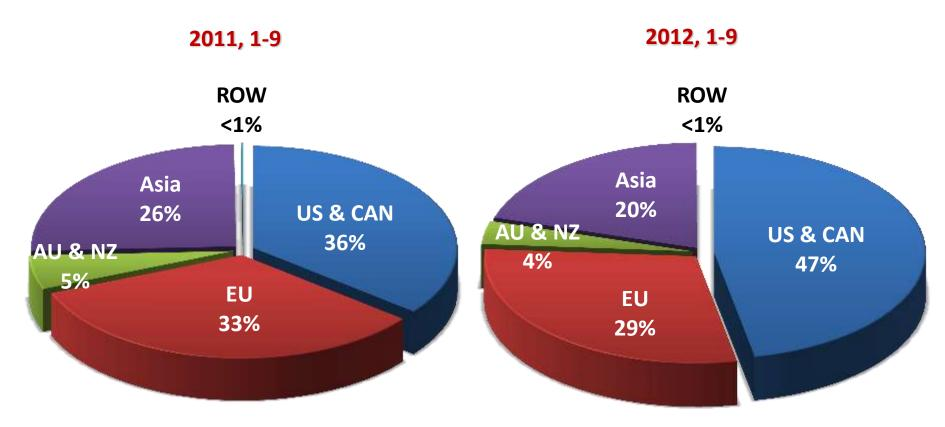
Sales by Indications





Confedoratidential

Sales by Region



Out of the 20% Asia sales in 2012, India was 11%, rest of Asia was 9%



ScinoPharm's opportunities and competition in China API Market

China API market trends

- Government's 12th five-year plan sets a goal for pharmaceutical industry to grow at a CAGR of 20%, and
- Explicitly requires 100% compliant with the latest GMP for nationwide pharma manufacturing. Also encourages pharma co.'s to apply for int'l certifications. China now ranks #3 in terms of number of US DMFs, only next to India and USA
- To cope with the latest GMP requirements, China pharma co.'s face stiff challenges



ScinoPharm aims on China Market

- ScinoPharm exports APIs to China market and has 6 customers
- ScinoPharm Changshu complies with latest GMP standards and will benefit from the reduced competition after 12th five-year plan drives out disqualified companies
- ScinoPharm's specialty in oncology APIs meets China market demands: China oncology drug market ranks #2. Among top 20 oncology drugs, ScinoPharm provides 9 APIs
- ScinoPharm cooperates with its US/EU customers to import drugs that have high unmet needs in China

SPC's Strategic Goals

Short-term goal: 1 year

Expand capacities – To be able to produce intermediates and provides expanded capacities for SPT

Mid-term goal: 3 years

Adopt Double A (API+ANDA) business model – To team up with pharma co.'s to apply for ANDA in US/EU and export final drug products globally. Currently already has APIs working with customers to apply for ANDA

Long-term goal: 5 years

Penetrate into China domestic market – To develop 1st API to be sold domestically in China and 1st imported drug in 5 years. Aggressively penetrate into high-margin oncological and specialty API markets

ScinoPharm Vs. Chinese API Peers

ScinoPharm	Chinese API Peers
Focus on high entry-barrier oncological APIs. Less competition, higher margin	Mostly producing lower entry- barrier APIs. Fierce competition, lower margin
Marketing globally, competitive in technology and quality	Mostly focusing on domestic market, products and quality are not competitive globally
Has built a stronghold in global API market and started vertical integration	To fulfill 12 th 5-yr plan, develop internationally and vertically

ScinoPharm's "Double A" plan

Strategic Alliance

ScinoPharm is in discussion with one of the top 3 Chinese pharma co.'s to develop oncological drugs for China market

Drug Product Co-development

ScinoPharm is partnering with a marketer and a formulation producer to co-develop oncology injectables for China market

Vertical Integration

ScinoPharm will vertically integrate to develop dossiers for difficult-to-make APIs and to increase our value proposition in the supply chain



Business Outlook

2013 Product Launch Plan

API	Region	Indications	Brand Marketer	Regional Sales	WW Sales
Azacitidine	US	MDS, Anti-neoplastic	Pharmion	US\$331.3MM*	US\$729.7MM*
Decitabine	US	MDS, Anti-neoplastic	MGI Pharma	US\$238.0MM*	US\$249.1MM*
Docetaxel Anhydrous, Trihydrate	JP	Anti-neoplastic	Sanofi Aventis	US\$236.9NM**	US\$2,051MM*
Modafinil	US	Antinarcolepsy	Cephalon	US\$1,219MM*	US\$1,319M*
Paclitaxel	JP	Anti-neoplastic	Bristol Myers	US\$307.1MM**	US\$1,654M*
Riluzole	US	ALS	Sanofi Aventis	US\$55.0MM*	US\$237.1MM*
Topiramate	US	Seizures	Customer	NDA (FDA tentative approval)	

Source: * Newport/IMS Data **In-house research



Outlook

 Sustain Leadership Position in Oncological Injectable APIs Continue developing small molecule oncological injectable APIs and expand into other areas with high technology barriers including Peptides

Expand Presences in China

Expansion of API business to timely capture the Chinese market facing increasingly stringent GMP requirement

Japanese Market Penetration

Establishing strategic partnerships with major pharma companies in Japan and expect to market total 6 products in 2012

Vertical Integration – Double A Strategy

Reinforce overall API development and investment return; select difficultto-make APIs to formulate dossiers and provide one-stop services to customers

Confidential



Brand Quality with Asian Advantages

www.scinopharm.com

